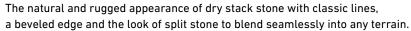

AB° COLLECTION

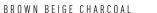
RETAINING













GRAY CHARCOAL TAN



TAN BROWN CHARCOAL





PALLET INFORMATION

	AB° COLLECTION	SQFT/ PALLET	UNITS/ LAYER	LAYER/ PALLET	UNITS/ Pallet	WEIGHT/ Pallet
STONE	8 x 12 x 18	40	10	4	40	3,000
CLASSIC	8 x 12 x 18	40	10	4	40	3,000
JUMBO JR.	8 x 9½ x 9	40	20	4	80	3,120
LITE	4 x 12 x 18	40	10	8	80	2,960
JUNIOR	4 x 9½ x 9	40	20	8	160	3,040
CORNER*	8 x 8 x 16	70.2	18	3	54	3,510
CAPSTONE	4 x 12 x 18	25	10	5	50	3,250

*Corners available in left and right options

Downloadable professional resources available at **Belgard.com/Resources**

QUALITY FOR LIFE

Every step of our manufacturing process incorporates rigorous research, testing and quality assurance. We demand the highest quality from each of our facilities across North America. We believe in creating world class building products that stand the test of time. See our lifetime warranty at **Belgard.com/Warranty**

FEATURES & BENEFITS

- Simple, functional dry stack stone with classic lines to address any grade changes
- Multiple sizes can be used individually or together creating a beautiful patterned walls called Abbey Blend
- The raised lip and notch lock each block in place for simple, functional and dependable construction
- Corners & Caps to provide beautiful finishing touches
- · 12 degree setback

AB Classic, Stone, Corner and Cap units also available in solid Tan and Gray.

SHAPES & SIZES

STONE



8 x 12 x 18

LASSIC



8 x 12 x 18

JUMBO JR.



8 x 9½ x 9

LITE STONE



4 x 12 x 18

JUNIOR LITE



4 x 9½ x 9

CORNER



8 x 8 x 16

CAPSTONE



4 x 12 x 18

View the product page on **Belgard.com** for more information

