

# DIAMOND°9D

RETAINING WALL

A LIGHTWEIGHT SOLUTION FOR SEGMENTAL RETAINING WALLS WITH A WEATHERED STONE LOOK







## DIAMOND'9D


RETAINING WALL

A LIGHTWEIGHT SOLUTION FOR SEGMENTAL RETAINING WALLS WITH A WEATHERED STONE LOOK

#### **⊘** FEATURES & BENEFITS

- All system components are standard-split in-line
- Rear lip locators easily establish a uniform wall batter
- A matching cap and corner completes the system
- Build gravity walls up to 3 feet high\*, including the buried course.
- Taller walls can be built using geosynthetic reinforcement when designed by a qualified engineer.
- Minimum outside radius, measured on the top course to the front of the units: 3 feet
- Minimum inside radius, measured on the base course to the front of the units: 6 feet
- The rear lip establishes a 11/8" setback for a 10.6 degree system batter

#### **♦** AVAILABLE COLORS







COTSWOLD MIST

GASCONT TAN

### ቆ SHAPES & SIZES

STRAIGHT FACE



6 x 173/4 x 9

CAP



3 x 171/4/103/8 x 9

CORNER



6 x 18 x 9











