
DIAMOND PRO® PS QUARRIED




Inspired by the look of natural unearthed stone, these blocks pair the time-tested strength of a Diamond Pro Retaining Wall System with the installation ease of a pin locator system.





ASHWOOD

VICTORIAN





PALLET INFORMATION

| DIAMOND PRO® PS Quarried | | SQFT/ PALLET | SQFT/ Layer | LAYER/ PALLET | UNITS/ PALLET | WEIGHT/ Pallet |
|-----------------------------|---|-----------------|----------------|------------------|------------------|-------------------|
| WALL BLOCK | 8 x 18 x 12 | 32 | 8 | 4 | 32 | 2368 |
| CORNER | 8 x 17¼ x 7½ | 36 | 18 | 2 | 24 | 1800 |
| CAP | 3¼ x 15 x 24 | 17.33 | 2.17 | 8 | 32 | 3072 |
| PINS | 5 x ½ diameter 2 pins / block (sold separately) | - | - | - | 100 / box | - |

Downloadable professional resources available at **Belgard.com/Resources**



QUALITY FOR LIFE


Every step of our manufacturing process incorporates rigorous research, testing and quality assurance. We demand the highest quality from each of our facilities across North America. We believe in creating world class building products that stand the test of time. See our lifetime warranty at **Belgard.com/Warranty**

FEATURES & BENEFITS

- Elegant chiseled-stone look
- Pin system installation method
- Large cores for ease in handling
- Ease of installation with oversized pin aligning cores
- Pin cores allow for multiple batter options
- Builds walls in excess of 50 feet when combined with geosynthetic reinforcement
- One square foot of wall face per block
- Gravity walls can be built up to 4 feet high, including the buried course, with 7.1 degree batter
- Minimum outside radius, measured on the top course to the front of the units: 4 feet
- Minimum inside radius, measured on the base course to the front of the units: 6 feet
- Setback/System Batter: Near Vertical and 1"/7.1°; additional system batter can be created by alternating pin placement on each course of wall

*Gravity wall heights are based on project specific conditions and may be lower than this value.

SHAPES & SIZES



NORTH SALT LAKE 333 S. Redwood Road North Salt Lake, UT 84054 Ph: 800-800-4004 LOVELAND 1820 E / CO-402 Loveland, CO 80537 Ph: 970-669-0535

AN OLDCASTLE[®] APG OUTDOOR BRAND

© 2025 Oldcastle" APG, Inc. All Rights Reserved. BEL24-D-322376 | Amcor | Revised 01/202