

TABLE OF

CONTENTS











1

PAVERS

3 Cambridge Cobble® 5 $Charlestone^{^{\text{\tiny TM}}}$ 7-18 Dimensions™ 3-Piece 19 Dimensions[™] Paver 21 Dimensions[™] Slab 23 Dimensions™ Antiqued 25 Eco Dublin® 27 Empire™ 29 Holland Stone Origins[™] 3-Piece 31 Papyrus™ 33 35 Travertino 37 Turfstone™

Brooklyn™

PORCELAIN

39 Glocal 41 Noon 43 November 45 Quarziti 2.0 47 Travertini

Unico 2.0

49

COPING, CAPS, EDGERS & STEPS

67 Marina[™] Coping 69 Travertino Coping 71 Laguna™ Coping 73 Landings[™] Step





WALLS

51	Diamond® 9D
53	Diamond Pro® Air Straight
55	Diamond Pro® Beveled
57	Diamond Pro® Smooth
59	Diamond Pro® Quarried
61	Easton Stone [™]
63	Melville™ Wall
65	Weston Stone™

KITCHENS & FIRE FEATURES

75	Artforms [™]
77	Bordeaux [™] Series
79	Melville [™] Series
81	Melville™ Fire Pit
83	Weston Stone™ Fire Pit Kit



WE COVER A LOT OF GROUND

LIFETIME TRANSFERABLE LIMITED WARRANTY

TRANSFERRABLE WARRANTY TIMELY INVESTIGATIONS REPLACEMENT OF DEFECTIVE PRODUCT AT NO CHARGE

Oldcastle APG ("Belgard") is proud to inform you that all of our interlocking concrete paver and retaining walls ("Products") meet and/or exceed the requirements of ASTM C-936 and ASTM C-1372. Belgard guarantees its Products against these standards for the lifetime of the Product defined by CMHA. This guarantee does not apply to splitting, chipping or other breakage that could be caused by impact, abrasion or overloading. This warranty is transferable. The original proof of purchase is required.

This warranty is only valid if the material is installed under the guidelines of the CMHA or the Belgard Installation Guideline Manual. Improper installation voids this warranty. This warranty is for residential applications only and does not apply to commercial applications. It is recommended that the job is installed by a Belgard Contractor Program participant who guarantees their workmanship for a minimum of 3 years from the date of install. For warranty service, contact Belgard at 1-877-BELGARD. A service representative will investigate your claim within 10 business days. If the Belgard product fails to meet the specifications, Belgard will replace the defective product at no charge. Color matching cannot be guaranteed. Belgard will not be responsible for any replacement labor, consequential damages or incidental damages. This warranty gives you specific legal rights, and you may also have other rights which vary from state to state. Some states do not allow for the exclusion or limitation of incidental or consequential damages, so the above limitation or exclusion may not apply to you.

The warranties in this limited warranty are the only warranties applicable to the veneer products. There are no other warranties, representations, or conditions of any kind, express or implied, statutory or otherwise, with respect to the interlocking concrete paver or retaining wall products supplied by manufacturer, including, but not limited to, any implied warranties of merchantability or fitness for a particular purpose. All such warranties are hereby specifically disclaimed and manufacturer shall have no liability therefor, not withstanding (1) manufacturer's actual knowledge of any intended use of the interlocking concrete paver or retaining wall products or (2) any advice or representations that may have been rendered by manufacturer concerning the design, manufacture, fabrication, sale, use, installation or provision of the interlocking concrete paver or retaining wall products. No statement, product, or description by manufacturer or its employees or other representatives, in addition to or beyond this limited warranty shall constitute a warranty. Buyer agrees that its sole and exclusive remedies for breach of this limited warranty, and the sole and exclusive obligations of manufacturer with respect to any claims for breach of this limited warranty, shall be those remedies expressly set forth herein.

BROOKLYN

PAVER | 60MM



Its warm, weathered stone appearance and texture delivers a timeless look enriched with DuraFusion and factory-applied ColorTech sealant for an enhanced texture and ultimate durability.














MODULAR







ADA COMPLIANT

PALLET INFORMATION

BRO	OKLYN™	SQFT/ PALLET	UNITS/ LAYER	SQFT/ LAYER	LAYER/ PALLET	WEIGHT/ Pallet
MM09	3 x 9 x 2 ³ / ₈	103.13	550	10.31	10	2805

Downloadable professional resources available at Belgard.com/Resources

QUALITY FOR LIFE

Every step of our manufacturing process incorporates rigorous research, testing and quality assurance. We demand the highest quality from each of our facilities across North America. We believe in creating world class building products that stand the test of time. See our lifetime warranty at Belgard.com/Warranty

FEATURES & BENEFITS

- Warm, weathered appearance and texture
- · Ideal for patios, walkways and accents
- · Uniform thickness and width
- · Modular sizing pairs well with other modular paver styles like Dimensions™ and Origins™
- Superior color technology provides rich color tones with lasting durability



DURAFUSION" + COLORTECH Enhanced texture and wear-resistance with the added protection of factory-applied sealant

SHAPES & SIZES

60MM



3 x 9 x 23/8



CAMBRIDGE COBBLE®

PAVER | 60MM

Gently rounded corners and a domed pillow-top surface provide clean lines and a classic architectural appearance.











LUEDERS GRAY



DANVILLE BEIGE Swatch represents product color only



RIO



DESERT SAND





CAM	BRIDGE COBBLE°	SQFT/ PALLET	UNITS/ LAYER	SQFT/ LAYER	LAYER/ PALLET	WEIGHT/ Pallet
	3 x 6 x 2 ³ / ₈	20	-	4		
3-PIECE	6 x 6 x 2 ³ / ₈	40	-	4	10	3120
C.	6 x 9 x 2 ³ / ₈	60	-	6		

Downloadable professional resources available at Belgard.com/Resources

QUALITY FOR LIFE

Every step of our manufacturing process incorporates rigorous research, testing and quality assurance. We demand the highest quality from each of our facilities across North America. We believe in creating world class building products that stand the test of time. See our lifetime warranty at Belgard.com/Warranty

FEATURES & BENEFITS

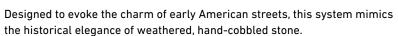
- Clean lines and an architectural appearance
- · Classic style perfectly suited for almost any aesthetic and application
- Gently rounded corners with smooth pillowtop surface
- · Ideal for walkways, patios, poolscapes and residential vehicular applications

SHAPES & SIZES





3-PIECE PAVER | 60MM











MIDNIGHT

IRON BAY



MODILIAR







PALLET INFORMATION

CHA	RLESTONE™	SQFT/ PALLET	UNITS/ LAYER	SQFT/ LAYER	LAYER/ PALLET	WEIGHT/ PALLET
ULAR	6 x 6 x 2 ³ / ₈			-		
3-PIECE MODULAR 60MM	6 x 9 x 2 ³ / ₈	103.9	-	-	10	2909
3-PIE	6 x 12 x 2 ³ / ₈			-		

Downloadable professional resources available at **Belgard.com/Resources**

QUALITY FOR LIFE

Every step of our manufacturing process incorporates rigorous research, testing and quality assurance. We demand the highest quality from each of our facilities across North America. We believe in creating world class building products that stand the test of time. See our lifetime warranty at **Belgard.com/Warranty**

FEATURES & BENEFITS

- · Timeless look of hand-cobbled stone
- Sized in true 3-inch increments for simplified estimating and ordering
- · Reduced cuts and waste
- Compatible in sizing with other modular paver lines like Origins™ and Dimensions™
- Pallet optimized for both mechanical and manual installation
- Particularly ideal for driveways and walkways

SHAPES & SIZES

3-PIECE MODULAR | 60MM



6 x 6 x 23/8



6 x 9 x 2%



6 x 12 x 23/8




DIMENSIONS™ 6

3-PIECE SYSTEM | 60MM | 30MM



Contemporary design meets traditional appeal with clean lines and a smooth face that is enriched with factory-applied sealant for enhanced durability.









LUEDERS GRAY 💍











ADA COMPLIANT

DIMI	ENSIONS™ 3-PIECE	SQFT/ PALLET	UNITS/ LAYER	SQFT/ LAYER	LAYER/ PALLET	WEIGHT/ PALLET
9 SI	3 x 6 x 2 ³ / ₈		-			
DIMENSIONS 60MM	6 x 6 x 2³/8	105	-	10.5	10	3024
DIM	6 x 9 x 2 ³ / ₈		-			
9 SI	3 x 6 x 1 ³ / ₁₆		-			
DIMENSIONS (6 x 6 x 1 ³ / ₁₆	120	-	12	10	2763
DIM	6 x 9 x 1 ³ / ₁₆		-			

Downloadable professional resources available at **Belgard.com/Resources**

QUALITY FOR LIFE

Every step of our manufacturing process incorporates rigorous research, testing and quality assurance. We demand the highest quality from each of our facilities across North America. We believe in creating world class building products that stand the test of time. See our lifetime warranty at **Belgard.com/Warranty**

FEATURES & BENEFITS

- Smooth face with clean, crisp lines
- · Maximized pallet layout for jobsite efficiencies
- · Reduced cuts, installation time and waste
- Increased options for creative patterns
- · Simplified quoting and design of projects
- Uniform dimensions compatible with other Dimensions paver sizes
- Sizing compatible with other Belgard modular paver lines, like Origins™ and Papyrus™
- Ideal for patios, walkways and residential vehicular applications



COLORTECH SEALED
Factory-applied sealant

SHAPES & SIZES

DIMENSIONS 6 | 60MM

3 x 6 x 2%

6 x 6 x 23/8

6 x 9 x 23/8

DIMENSIONS 6 | 30MM

3 x 6 x 1³/₁₆

6 x 6 x 1³/₁₆

6 x 9 x 1³/₁₆

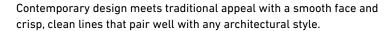


SCANDINA GRAY


SEPIA

DIMENSIONS™ 6

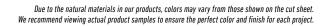
3-PIECE SYSTEM | 60MM







SHADED GRAY











DIM	ENSIONS™ 3-PIECE	SQFT/ PALLET	UNITS/ LAYER	SQFT/ LAYER	LAYER/ PALLET	WEIGHT/ Pallet
9 S	3 x 6 x 2 ³ / ₈		16			
DIMENSIONS 60MM	6 x 6 x 2 ³ / ₈	105	16	10.5	10	3024
DIMI	6 x 9 x 2 ³ / ₈		16			

Downloadable professional resources available at Belgard.com/Resources

QUALITY FOR LIFE

Every step of our manufacturing process incorporates rigorous research, testing and quality assurance. We demand the highest quality from each of our facilities across North America. We believe in creating world class building products that stand the test of time. See our lifetime warranty at Belgard.com/Warranty

FEATURES & BENEFITS

- Smooth face with clean, crisp lines
- · Maximized pallet layout for jobsite efficiencies
- · Reduced cuts, installation time and waste
- · Increased options for creative patterns
- · Simplified quoting and design of projects
- · Uniform dimensions compatible with other Dimensions paver sizes
- Sizing compatible with other Belgard modular paver lines, like $\textsc{Origins}^{\textsc{TM}}$ and $\textsc{Papyrus}^{\textsc{TM}}$
- · Ideal for patios, walkways and residential vehicular applications

SHAPES & SIZES

DIMENSIONS 6 | 60MM

3 x 6 x 2%



6 x 6 x 23/8



6 x 9 x 23/8




DIMENSIONS[™] 12

3-PIECE SYSTEM | 60MM



Contemporary design meets traditional appeal with clean lines and a smooth face that is enriched with factory-applied sealant for enhanced durability.







DANVILLE BEIGE 💍

LUEDERS GRAY 💍







ADA COMPLIANT

DIM	ENSIONS™ 3-PIECE	SQFT/ PALLET	UNITS/ LAYER	SQFT/ LAYER	LAYER/ PALLET	WEIGHT/ Pallet
S 12	6 x 12 x 23/8		-			
DIMENSIONS 60MM	12 x 12 x 2 ³ / ₈	120	_	12	10	3264
DIME	12 x 18 x 2 ³ / ₈		-			

Downloadable professional resources available at Belgard.com/Resources

QUALITY FOR LIFE

Every step of our manufacturing process incorporates rigorous research, testing and quality assurance. We demand the highest quality from each of our facilities across North America. We believe in creating world class building products that stand the test of time. See our lifetime warranty at Belgard.com/Warranty

FEATURES & BENEFITS

- Smooth face with clean, crisp lines
- · Maximized pallet layout for jobsite efficiencies
- · Reduced cuts, installation time and waste
- · Increased options for creative patterns
- · Simplified quoting and design of projects
- · Uniform dimensions compatible with other Dimensions paver sizes
- · Sizing compatible with other Belgard modular paver lines, like Origins $^{\mathsf{TM}}$ and Papyrus $^{\mathsf{TM}}$



COLORTECH" SEALED Factory-applied sealant

SHAPES & SIZES

DIMENSIONS 12 | 60MM

6 x 12 x 23/8



12 x 12 x 23/8



12 x 18 x 23/8





DIMENSIONS[™] 12

3-PIECE SYSTEM | 60MM

Contemporary design meets traditional appeal with a smooth face and crisp, clean lines that pair well with any architectural style.












GRAY SEPIA SHADED GRAY



MODULAR SIZING



PALLET INFORMATION

DIM	ENSIONS™ 3-PIECE	SQFT/ PALLET	UNITS/ LAYER	SQFT/ LAYER	LAYER/ PALLET	WEIGHT/ Pallet
S 12	6 x 12 x 2 ³ / ₈		-			
DIMENSIONS '	12 x 12 x 23/8	120	_	12	10	3264
DIME	12 x 18 x 23/8		_			

Downloadable professional resources available at **Belgard.com/Resources**

QUALITY FOR LIFE

Every step of our manufacturing process incorporates rigorous research, testing and quality assurance. We demand the highest quality from each of our facilities across North America. We believe in creating world class building products that stand the test of time. See our lifetime warranty at **Belgard.com/Warranty**

FEATURES & BENEFITS

- Smooth face with clean, crisp lines
- · Maximized pallet layout for jobsite efficiencies
- · Reduced cuts, installation time and waste
- Increased options for creative patterns
- · Simplified quoting and design of projects
- Uniform dimensions compatible with other Dimensions paver sizes
- Sizing compatible with other Belgard modular paver lines, like Origins™ and Papyrus™

SHAPES & SIZES

DIMENSIONS 12 | 60MM

6 x 12 x 23/8

12 x 12 x 2%

12 x 18 x 23/6




DIMENSIONS[™] 18

3-PIECE SYSTEM | 60MM



The largest of our 3-piece Dimensions systems offers clean lines ideal for creating a modular look in expansive spaces. Enhanced with DuraFusion Technology for enhanced color, texture and wear resistance.







SEPIA 🤝

SHADED GRAY 🤝









DIMI	ENSIONS™ 3-PIECE	SQFT/ PALLET	UNITS/ LAYER	SQFT/ LAYER	LAYER/ PALLET	WEIGHT/ Pallet
S 18	9 x 18 x 2³/8		-			
DIMENSIONS 6	18 x 18 x 23/8	112.5	-	11.25	10	3028
DIME	18 x 27 x 2 ³ / ₈		_			

Downloadable professional resources available at Belgard.com/Resources

QUALITY FOR LIFE

Every step of our manufacturing process incorporates rigorous research, testing and quality assurance. We demand the highest quality from each of our facilities across North America. We believe in creating world class building products that stand the test of time. See our lifetime warranty at **Belgard.com/Warranty**

FEATURES & BENEFITS

- Smooth face with clean, crisp lines
- · Contemporary larger format sizing
- · Maximized pallet layout for jobsite efficiencies
- · Reduced cuts, installation time and waste
- Increased options for creative patterns
- · Simplified quoting and design of projects
- · Uniform dimensions compatible with other Dimensions paver sizes
- · Sizing compatible with other Belgard modular paver lines, like Origins™ and Papyrus™



DURAFUSION" TECHNOLOGY Refined texture with enhanced wear-resistance

SHAPES & SIZES

DIMENSIONS 18 | 60MM

9 x 18 x 23/8



18 x 18 x 23/8



18 x 27 x 23/8



METROPOLITAN COLLECTION

DIMENSIONS[™] 18

3-PIECE SYSTEM | 60MM

The largest of our 3-piece Dimensions systems offers clean lines ideal for creating a modular look in expansive spaces.







SCANDINA GRAY







DIM	ENSIONS™ 3-PIECE	SQFT/ PALLET	UNITS/ LAYER	SQFT/ LAYER	LAYER/ PALLET	WEIGHT/ Pallet
S 18	9 x 18 x 2 ³ / ₈		-			
DIMENSIONS 60M	18 x 18 x 2 ³ / ₈	112.5	_	11.25	10	3028
DIME	18 x 27 x 2³⁄₅		-			

Downloadable professional resources available at **Belgard.com/Resources**

QUALITY FOR LIFE

Every step of our manufacturing process incorporates rigorous research, testing and quality assurance. We demand the highest quality from each of our facilities across North America. We believe in creating world class building products that stand the test of time. See our lifetime warranty at **Belgard.com/Warranty**

FEATURES & BENEFITS

- Smooth face with clean, crisp lines
- · Contemporary larger format sizing
- · Maximized pallet layout for jobsite efficiencies
- Reduced cuts, installation time and waste
- Increased options for creative patterns
- · Simplified quoting and design of projects
- Uniform dimensions compatible with other Dimensions paver sizes
- Sizing compatible with other Belgard modular paver lines, like Origins™ and Papyrus™

SHAPES & SIZES

DIMENSIONS 18 | 60MM

9 x 18 x 23/8



18 x 18 x 23/8

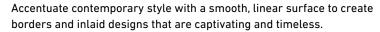


18 x 27 x 23/8




DIMENSIONS™ 6 X 9

PAVER | 60MM













MIDNIGHT SHADED GRAY

SUEDE



DIMI	ENSIONS™ 6 X 9	SQFT/ PALLET	UNITS/ LAYER	SQFT/ LAYER	LAYER/ PALLET	WEIGHT/ Pallet
6 X 9	6 x 9 x 23/8	112.5	-	11.25	10	3016

Downloadable professional resources available at **Belgard.com/Resources**

COMPLIANT

QUALITY FOR LIFE

Every step of our manufacturing process incorporates rigorous research, testing and quality assurance. We demand the highest quality from each of our facilities across North America. We believe in creating world class building products that stand the test of time. See our lifetime warranty at **Belgard.com/Warranty**

FEATURES & BENEFITS

- Clean lines and a modern architectural appearance
- Sized in true 3" increments for design and installation efficiencies
- Ideal for patios, walkways, accents, borders and residential vehicular applications
- Can be utilized to construct an ADA-compliant pavement
- 3 mm micro-chamfer width to minimize vibration and enhance wheelchair comfort
- · Reduced cuts, installation time and waste
- · Increased options for creative patterns
- Compatible with other Dimensions paver systems
- Sizing compatible with all Belgard modular paver lines look for the Modular Sizing icon

SHAPES & SIZES

6 X 9

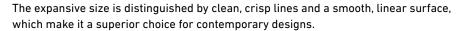


6 x 9 x 23/8





DIMENSIONS[™] 24 X 24

SLAB | 60MM













FOG PEARL SEPIA



MODULAR



PALLET INFORMATION

DIMENSIONS™ 24 X 24		SQFT/	UNITS/	SQFT/	LAYER/	WEIGHT/
		PALLET	LAYER	LAYER	PALLET	Pallet
SLAB	24 x 24 x 2 ³ /8	80	2	-	10	2160

Downloadable professional resources available at **Belgard.com/Resources**

QUALITY FOR LIFE

Every step of our manufacturing process incorporates rigorous research, testing and quality assurance. We demand the highest quality from each of our facilities across North America. We believe in creating world class building products that stand the test of time. See our lifetime warranty at **Belgard.com/Warranty**

FEATURES & BENEFITS

- Smooth face with clean, crisp lines
- · Contemporary larger format sizing
- Sized in true 3" increments for design and installation efficiencies
- · Reduced cuts, installation time and waste
- · Increased options for creative patterns
- Simplified quoting and design of projects
- Uniform dimensions compatible with other Dimensions paver sizes
- Sizing compatible with other Belgard modular paver lines, like Origins™ and Papyrus™

SHAPES & SIZES

SLAB



24 x 24 x 23/8

View the product page on **Belgard.com** for more information



WACO

DIMENSIONS™ ANTIQUED

BELGARD PAVES THE WAY

3-PIECE PAVER | 60MM

Reminiscent of hand-lain Mediterranean stone, the natural weathered texture creates an artisanal look of timeless sophistication.





DANVILLE BEIGE



LUEDERS GRAY



S C A N D I N A G R A Y
Swatch represents product color only



SEPIA

Swatch represents product color only



S H A D E D G R A Y

Swatch represents product color only



MODULAR



PALLET INFORMATION

DIMENSIONS™ ANTIQUED		SQFT/ PALLET	UNITS/ LAYER	SQFT/ LAYER	LAYER/ PALLET	WEIGHT/ PALLET
ULAR	3 x 6 x 2 ³ / ₈		-			
E MOD	6 x 6 x 2³/8	105	-	10.5	10	2790
3-PIECE MODULAR 60 MM	6 x 9 x 2³/8		-			

Downloadable professional resources available at **Belgard.com/Resources**

QUALITY FOR LIFE

Every step of our manufacturing process incorporates rigorous research, testing and quality assurance. We demand the highest quality from each of our facilities across North America. We believe in creating world class building products that stand the test of time. See our lifetime warranty at **Belgard.com/Warranty**

FEATURES & BENEFITS

- Gently distressed surface with antiqued edges for a time-honed look
- · True installed dimensions for optimal layout
- · Reduced cuts, installation time and waste
- · Increased options for creative patterns
- Sizing compatible with all Belgard modular paver lines look for the Modular Sizing icon
- Ideal for patios, walkways, poolscapes and residential vehicular applications

SHAPES & SIZES

3-PIECE MODULAR | 60MM

3 x 6 x 23/8

6 x 6 x 23/8

6 x 9 x 2%




ECO DUBLIN°

3-PIECE PERMEABLE | 80MM



The gently distressed surface and antiqued edges offer eco-friendly sophistication. Its hand-laid stone design and natural blends deliver a time-worn classic look.








DANVILLE BEIGE

LUEDERS GRAY









ADA COMPLIANT

QUALITY FOR LIFE

Every step of our manufacturing process incorporates rigorous research, testing and quality assurance. We demand the highest quality from each of our facilities across North America. We believe in creating world class building products that stand the test of time. See our lifetime warranty at **Belgard.com/Warranty**

FEATURES & BENEFITS

- Can eliminate stormwater runoff and improve water quality
- Meets the requirements of ASTM C936
- · Optimal joint openings for infiltration
- Joint Width: 12 mm
- Initial Surface Infiltration Rate: >500 inches per hour (varies based on joint infill gradation)
- Surface Open Area: 7%
- Can be mechanically or manually installed
- Can be utilized to construct an ADA-compliant pavement
- Can be used for a variety of vehicular applications, depending on type of loading, base design, and subgrade conditions. Consult a Belgard Representative when specifying for vehicular applications.

SHAPES & SIZES

3-PIECE I 80MM



31/16 x 61/8 x 23/8



61/8 x 61/8 x 23/8



6% x 10¼ x 2%

PALLET INFORMATION

ECO DUBLIN°		SQFT/ PALLET	UNITS/ LAYER	SQFT/ LAYER	LAYER/ PALLET	WEIGHT/ Pallet
3-PIECE I 80MM	37/16 x 67/8 x 23/8	91.6	-	11.45	8	3022
	67/8 x 67/8 x 23/8		_			
	67/8 x 101/4 x 23/8		_			

Downloadable professional resources available at Belgard.com/Resources

View the product page on Belgard.com for more information




WACO

EMPIRE PAVER | 80MM



A hand-tooled look with classic herringbone and basketweave designs in seven unique textures to create striking and tactile appeal.





FOG



QUALITY FOR LIFE

Every step of our manufacturing process incorporates rigorous research, testing and quality assurance. We demand the highest quality from each of our facilities across North America. We believe in creating world class building products that stand the test of time. See our lifetime warranty at **Belgard.com/Warranty**

FEATURES & BENEFITS

- · Hand-tooled appearance
- 7 unique textures per pallet
- · Ideal for patios, walkways and accents
- Contemporary twist for classic herringbone and basketweave designs
- Sizing compatible with all Belgard modular pavers like Origins™ and Dimensions™
- Ideal for walkways, patios and residential vehicular applications

SHAPES & SIZES

80MM



3 x 12 x 31/8

PALLET INFORMATION

DRIVEWAY

MODULAR

EMPIRE™		SQFT/	UNITS/	SQFT/	LAYER/	WEIGHT/
		PALLET	LAYER	LAYER	PALLET	Pallet
MM08	3 x 12 x 31/8	96	48	12	8	-

Downloadable professional resources available at **Belgard.com/Resources**

COMPLIANT




HOLLAND STONE

PAVER | 60MM

The classic architectural appearance is derived from a smooth face and clean lines to offer traditional appeal.







DRIVEWAY



PALLET INFORMATION

HOLLAND STONE		SQFT/	UNITS/	SQFT/	LAYER/	WEIGHT/
		PALLET	LAYER	LAYER	PALLET	Pallet
MM09	4 x 8 x 2³/ ₈	120	54	12	10	3076

Downloadable professional resources available at **Belgard.com/Resources**

QUALITY FOR LIFE

Every step of our manufacturing process incorporates rigorous research, testing and quality assurance. We demand the highest quality from each of our facilities across North America. We believe in creating world class building products that stand the test of time. See our lifetime warranty at **Belgard.com/Warranty**

FEATURES & BENEFITS

- One size ideal for inlays, borders and as a stand-alone
- Ideal for both residential and commercial applications
- Comprehensive library of installation patterns
- Ideal for walkways, patios and residential vehicular applications

SHAPES & SIZES

60MM



4 x 8 x 23/8

View the product page on **Belgard.com** for more information




WACO

ORIGINS[™] 6

3-PIECE SYSTEM | 60MM



Emulating the look and texture of natural stone, this paver system offers earthy tones and a slightly chiseled, yet refined surface that blends with the natural environment.









ASHWOOD IRON BAY NEWPORT GRAY







ADA COMPLIANT

ORIGINS™		SQFT/ PALLET	UNITS/ LAYER	SQFT/ LAYER	LAYER/ PALLET	WEIGHT/ Pallet
9	3 x 6 x 2 ³ / ₈		-			
ORIGINS	6 x 6 x 2 ³ / ₈	105	-	10.5	10	3003
90	6 x 9 x 2 ³ / ₈		-			

Downloadable professional resources available at Belgard.com/Resources

QUALITY FOR LIFE

Every step of our manufacturing process incorporates rigorous research, testing and quality assurance. We demand the highest quality from each of our facilities across North America. We believe in creating world class building products that stand the test of time. See our lifetime warranty at **Belgard.com/Warranty**

FEATURES & BENEFITS

- · Look and feel of natural stone
- · Maximized pallet layout for jobsite efficiencies
- · Reduced cuts, installation time and waste
- · Increased options for creative patterns
- Simplified quoting and design of projects
- · Uniform dimensions compatible with other Origins paver sizes
- · Sizing compatible with all Belgard modular paver lines, like Dimensions™ and Papyrus™
- · Ideal for patios, walkways and residential vehicular applications

SHAPES & SIZES





3 x 6 x 23/8



6 x 6 x 23/8

6 x 9 x 23/8



PAPYRUS[™]

3-PIECE PAVER | 60MM

BELGARD PAVES THE WAY

An organic textural experience with modern elegance, this paver's unique face mimics the dimensional look of textiles or hand-tooled stone.







SCANDINA GRAY

SEPIA



MODULAR S171MG



PALLET INFORMATION

PAP	YRUS™	SQFT/ PALLET	UNITS/ LAYER	SQFT/ LAYER	LAYER/ PALLET	WEIGHT/ Pallet
	9 x 18 x 2 ³ / ₈		-			
3-PIECE	18 x 18 x 2 ³ / ₈	112.5	-	11.25	10	3322
co	18 x 27 x 2³⁄ ₈		-			

Downloadable professional resources available at **Belgard.com/Resources**

QUALITY FOR LIFE

Every step of our manufacturing process incorporates rigorous research, testing and quality assurance. We demand the highest quality from each of our facilities across North America. We believe in creating world class building products that stand the test of time. See our lifetime warranty at **Belgard.com/Warranty**

FEATURES & BENEFITS

- Upscale organic texture that emulates handtooled stone
- True 3" increments for optimized pallet layouts and jobsite efficiencies
- Reduced cuts, installation time and waste
- · Simplified quoting and design of projects
- Contemporary larger format design
- Sizing compatible with all Belgard modular paver lines like Origins™ and Dimensions™

SHAPES & SIZES





9 x 18 x 23/8



18 x 18 x 2%



18 x 27 x 2%

View the product page on **Belgard.com** for more information



WACO

TRAVERTINO

3-PIECE PAVER | 30MM | 60MM

This multi-piece system offers the upscale look of natural travertine featuring earthy color blends and a lightly pitted slip-resistant surface.











BLANCO Only available in 30mm

SILVERADO







TRAVERTINO		SQFT/ PALLET	UNITS/ LAYER	SQFT/ LAYER	LAYER/ PALLET	WEIGHT/ Pallet
MM09	12 x 12 x 23/8		-			
3-PIECE 60	6 x 12 x 2¾	120	-	12	10	3235
	12 x 18 x 23/8		-			
30MM	6 x 6 x 1 ³ / ₁₆	192	128			2592
_	6 x 12 x 1 ³ / ₁₆		192	12	16	
3-PIECE	12 x 12 x 1 ³ ⁄ ₁₆		64			

Downloadable professional resources available at **Belgard.com/Resources**

QUALITY FOR LIFE

Every step of our manufacturing process incorporates rigorous research, testing and quality assurance. We demand the highest quality from each of our facilities across North America. We believe in creating world class building products that stand the test of time. See our lifetime warranty at **Belgard.com/Warranty**

FEATURES & BENEFITS

- 30mm thickness is idea for overlays including driveways, walkways and pools
- Both 30mm and 60mm can be installed on a standard paver base for pedestrian applications
- Unique variegated color blends
- · Upscale look
- Slip-resistant
- · Interlocking design
- · Multi-piece system
- · Multiple laying options
- Sizing compatible with all Belgard modular pavers - look for the Modular Sizing icon

SHAPES & SIZES

3-PIECE | 60MM



12 x 12 x 23/8



6 x 12 x 23/8



12 x 18 x 23/8

3-PIECE | 30MM



6 x 6 x 13/16



6 x 12 x 13/16



12 x 12 x 13/16




ENVIRONMENTAL COLLECTION

TURFSTONE

GRID PAVER | 80MM

An open lattice grid design offers turf or gravel infill, creating a unique hardscape design that works in harmony with nature.







 $\mathsf{G}\;\mathsf{R}\;\mathsf{A}\;\mathsf{Y}$



DRIVEWAY

PALLET INFORMATION

TURFSTONE™		SQFT/	UNITS/	SQFT/	LAYER/	WEIGHT/
		PALLET	LAYER	LAYER	PALLET	Pallet
WW08	15¾ x 235% x 31/8	101	5	12.62	8	2328

Downloadable professional resources available at **Belgard.com/Resources**

QUALITY FOR LIFE

Every step of our manufacturing process incorporates rigorous research, testing and quality assurance. We demand the highest quality from each of our facilities across North America. We believe in creating world class building products that stand the test of time. See our lifetime warranty at **Belgard.com/Warranty**

FEATURES & BENEFITS

- Manufactured in accordance with ASTM C1319
- · Open lattice grid design for turf infill
- 40% surface opening with void space for creating a grass pavement
- Applications include driveways, parking stalls, ramps, service and emergency access lanes

SHAPES & SIZES

80MM



15¾ x 23½ x 3½





GLOCAL

CONCRETE FINISH | 20MM



The smooth concrete-like finish offers a clean, contemporary aesthetic. Its structured and tight surface texture in neutral shades makes this porcelain paver a versatile design element.









SLIGHT LOW SOLAR HEAT VARIATION ABSORPTION

GLOCAL		SQFT/ PALLET	SQFT/ BOX	BOXES/ PALLET	PCS/ BOX	WEIGHT/ BOX	WEIGHT/ PALLET
24 X 24	23.54 x 23.54 x ³ / ₄	232.5	7.75	30	2	72	2160
24 X 48	23.54 x 47.17 x ³ / ₄	271.25	7.75	35	1	74	2621

Downloadable professional resources available at **Belgard.com/Resources**

QUALITY FOR LIFE

Every step of our manufacturing process incorporates rigorous research, testing and quality assurance. We demand the highest quality from each of our facilities across North America. We believe in creating world class building products that stand the test of time. See our lifetime warranty at **Belgard.com/Warranty**

FEATURES & BENEFITS

- · Smooth, concrete-like finish
- Incredibly high breakage loads, up to 3,000 pounds
- · Modular for faster installation,
- Can be cleaned with normal household cleaners and even pressure washed with a low pressure washing device*
- High density and ultra-low absorption rate creates a tight surface texture and fends off surface mold, moss, dirt and other types of stains
- Unaffected by alkalis, acids, chemical agents, salt and other de-icing materials
- Structured top textures create non-slip surfaces
- Freeze thaw resistant—100% frost-free and properties remain unaltered at temperatures ranging from -51.1° to + 60° C (-60°F to +140°F)
 - * It is important that all pressure washing of your porcelain pavers be done with a low pressure washer with a maximum of 1600 psi and nothing more powerful. When pressure washing your installation, care should be taken to prevent damage to the grout (adhesive and grout installations) and some re-sanding will be necessary when power washing an installation with sand or polymeric sand joints.

SHAPES & SIZES

24 X 24 23.54 × 23.54 × ³/₄ 24 X 48 23.54 × 47.17 × ³/₄



NOON

WOOD FINISH | 20MM



Warm and stylish, this contemporary expression of simplicity combines the look and feel of natural wood with the durability of porcelain.










MODERATE HONEY
NN 03 ST



v3



MODERATE

PALLET INFORMATION

	NOON	SQFT/ PALLET	SQFT/ BOX	BOXES/ PALLET	PCS/ BOX	WEIGHT/ BOX	WEIGHT/ PALLET	
12 X 48	11.73 x 47.17	279	7.75	36	2	74	2664	

Downloadable professional resources available at Belgard.com/Resources

QUALITY FOR LIFE

Every step of our manufacturing process incorporates rigorous research, testing and quality assurance. We demand the highest quality from each of our facilities across North America. We believe in creating world class building products that stand the test of time. See our lifetime warranty at **Belgard.com/Warranty**

FEATURES & BENEFITS

- · Rustic look and texture of reclaimed wood
- · Incredibly high breakage loads, up to 3,000 pounds
- · Modular for faster installation
- · Can be cleaned with normal household cleaners and even pressure washed with a low pressure washing device*
- · High density and ultra-low absorption rate creates a tight surface texture and fends off surface mold, moss, dirt and other types of stains
- · Unaffected by alkalis, acids, chemical agents, salt and other de-icing materials.
- · Structured top textures create non-slip surfaces.
- Freeze thaw resistant—100% frost-free and properties remain unaltered at temperatures ranging from -51.1° to $+60^{\circ}$ C (-60° F to $+140^{\circ}$ F).

* It is important that all pressure washing of your porcelain pavers be done with a low pressure washer with a maximum of 1600 psi and nothing more powerful. When pressure washing your installation, care should be taken to prevent damage to the grout (adhesive and grout installations) and some re-sanding will be necessary when power washing an installation with sand or polymeric sand joints.

SHAPES & SIZES

12 X 48



11.73 x 47.17




NOVEMBER

STONE FINISH | 20MM



Minimalist styling inspired by nature is found with this versatile porcelain paver. Characteristics of stone and cement embody its texture to offer a simple, yet elegant look.





v2



PALLET INFORMATION

	NOVEMBER	SQFT/ PALLET	SQFT/ BOX	BOXES/ PALLET	PCS/ BOX	WEIGHT/ BOX	WEIGHT/ PALLET	
24 X 24	11.73 x 47.17	232.5	7.75	30	2	72	2160	

Downloadable professional resources available at Belgard.com/Resources

QUALITY FOR LIFE

Every step of our manufacturing process incorporates rigorous research, testing and quality assurance. We demand the highest quality from each of our facilities across North America. We believe in creating world class building products that stand the test of time. See our lifetime warranty at **Belgard.com/Warranty**

FEATURES & BENEFITS

- · Characteristics of stone and cement combine for a simple, minimalist look with elegance
- Available in 4 versatile colors with choice of controlled shade variation (< 15 graphics, V2 variation)
- Efficient 24" x 24" size for cost savings
- · Color-body, rectified porcelain is made in Italy
- · Can be cleaned with normal household cleaners and even pressure washed with a low pressure washing device*
- · High density and ultra-low absorption rate creates a tight surface texture and fends off surface mold, moss, dirt and other types of stains
- Unaffected by alkalis, acids, chemical agents, salt and other de-icing materials
- Structured top textures create non-slip surfaces
- Freeze thaw resistant—100% frost-free and properties remain unaltered at temperatures ranging from -51.1° to $+60^{\circ}$ C (-60° F to $+140^{\circ}$ F)

* It is important that all pressure washing of your porcelain pavers be done with a low pressure washer with a maximum of 1600 psi and nothing more powerful. When pressure washing your installation, care should be taken to prevent damage to the grout (adhesive and $\ grout\ installations)\ and\ some\ re-sanding\ will\ be\ necessary\ when$ power washing an installation with sand or polymeric sand joints.

SHAPES & SIZES

24 X 24

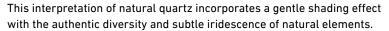


11.73 x 47.17



QUARZITI 2.0

STONE FINISH | 20MM













MOUNTAINS QR 02 NAT



WATERFALL QR 03 NAT



RIVER QR 04 NAT





VARIATION



LOW SOLAR HEAT

PALLET INFORMATION

	QUARZITI 2.0	SQFT/ PALLET	SQFT/ BOX	BOXES/ PALLET	PCS/ BOX	WEIGHT/ BOX	WEIGHT/ Pallet
24 X 24	23.54 x 23.54 x ³ / ₄	232.5	7.75	30	2	72	2160
24 X 48	23.54 x 47.17 x ³ / ₄	271.25	7.75	35	1	74	2621

Downloadable professional resources available at **Belgard.com/Resources**

QUALITY FOR LIFE

Every step of our manufacturing process incorporates rigorous research, testing and quality assurance. We demand the highest quality from each of our facilities across North America. We believe in creating world class building products that stand the test of time. See our lifetime warranty at **Belgard.com/Warranty**

FEATURES & BENEFITS

- Organic quartz-like texture and appearance
- A variety of modular shapes offer ultimate design flexibility
- Incredibly high breakage loads, up to 3,000 pounds
- · Modular for faster installation
- Unaffected by alkalis, acids, chemical agents, salt and other de-icing materials.
- Can be cleaned with normal household cleaners and even pressure washed with a low pressure washing device*
- High density and ultra-low absorption rate creates a tight surface texture and fends off surface mold, moss, dirt and other types of stains
- Unaffected by alkalis, acids, chemical agents, salt and other de-icing materials
- Structured top textures create non-slip surfaces
- Freeze thaw resistant—100% frost-free and properties remain unaltered at temperatures ranging from -51.1° to + 60° C (-60°F to +140°F)

* It is important that all pressure washing of your porcelain pavers be done with a low pressure washer with a maximum of 1600 psi and nothing more powerful. When pressure washing your installation, care should be taken to prevent damage to the grout (adhesive and grout installations) and some re-sanding will be necessary when power washing an installation with sand or polymeric sand joints.

SHAPES & SIZES

24 X 24

23.54 x 23.54 x ³/₄

24 X 48

23.54 x 47.17 x ³/₄



TRAVERTINI

TRAVERTINE FINISH | 20MM



Resembling the natural texture of travertine, the smooth finish offers two aesthetic options of either the look of linear veins or softer cross cuts.









MISTY CROSS

EY 14 NAT



PEARLY CROSS
EY 12 NAT



MISTY VEIN
EY 11 NAT

Available in 24 x 48 only



LIGHT VEIN
EY 07 NAT

Available in 24 x 48 only









<u>类</u>

LOW SOLAR HEAT

TRAVERTINI		SQFT/ PALLET	SQFT/ BOX	BOXES/ PALLET	PCS/ BOX	WEIGHT/ BOX	WEIGHT/ PALLET
24 X 24	24 x 24 x ³ / ₄	289.33	6.89	42	1	65.48	2751
24 X 48	24 x 48 x ³ / ₄	271.25	7.75	35	1	74	2621

Downloadable professional resources available at **Belgard.com/Resources**

QUALITY FOR LIFE

Every step of our manufacturing process incorporates rigorous research, testing and quality assurance. We demand the highest quality from each of our facilities across North America. We believe in creating world class building products that stand the test of time. See our lifetime warranty at **Belgard.com/Warranty**

FEATURES & BENEFITS

- · Timeless beauty of travertine
- Aesthetic options include a linear Vein Cut appearance and a softer Cross Cut appearance
- Large format slabs
- A variety of modular shapes offer ultimate design flexibility
- Incredibly high breakage loads, up to 3,000 pounds
- Modular for faster installation
- Can be cleaned with normal household cleaners and even pressure washed with a low pressure washing device*
- High density and ultra-low absorption rate creates a tight surface texture and fends off surface mold, moss, dirt and other type of stains
- Unaffected by alkalis, acids, chemical agents, salt and other de-icing materials
- Structured top textures create non-slip surfaces
- Freeze thaw resistant—100% frost-free and properties remain unaltered at temperatures ranging from -51.1° to + 60° C (-60°F to +140°F)

* It is important that all pressure washing of your porcelain pavers be done with a low pressure washer with a maximum of 1600 psi and nothing more powerful. When pressure washing your installation, care should be taken to prevent damage to the grout (adhesive and grout installations) and some re-sanding will be necessary when power washing an installation with sand or polymeric sand joints.

SHAPES & SIZES

24 X 24

24 x 24 x 3/4

24 X 48

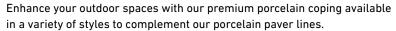


24 x 48 x 3/4



UNICO 2.0

COPING | 20MM













MOUNTAINS QR 02 NAT



WATERFALL QR 03 NAT



RIVER
QR 04 NAT



LIGHT CROSS EY 13 NAT



MISTY CROSS EY 14 NAT



PEARLY CROSS EY 12 NAT



QUALITY FOR LIFE

Every step of our manufacturing process incorporates rigorous research, testing and quality assurance. We demand the highest quality from each of our facilities across North America. We believe in creating world class building products that stand the test of time. See our lifetime warranty at **Belgard.com/Warranty**

FEATURES & BENEFITS

- · Sleek, polished round edge
- Featuring authentic looks in natural stone, to coordinate with various porcelain paver lines
- Use for steps or as coping for swimming pools
- High density and ultra-low absorption rate creates a tight surface texture and fends off surface mold, moss, dirt and other types of stains
- Unaffected by alkalis, acids, chemical agents, salt and other de-icing materials
- Structured top textures create non-slip surfaces
- Freeze thaw resistant—100% frost-free and properties remain unaltered at temperatures ranging from -51.1° to + 60° C (-60°F to +140°F)

SHAPES & SIZES



PALLET INFORMATION

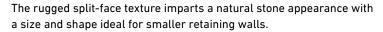
	UNICO 2.0	SQFT/ PALLET	SQFT/ BOX	BOXES/ PALLET	PCS/ BOX	WEIGHT/ BOX	WEIGHT/ PALLET	
COPING	11.62 x 23.54 x ³ / ₄	205.2	5.7	36	3	54	1944	

Downloadable professional resources available at **Belgard.com/Resources**




DIAMOND° 9D

RETAINING












DANVILLE BEIGE

LUEDERS GRAY







	DIAMOND° 9D	SQFT/ PALLET	SQFT/ LAYER	LAYER/ PALLET	UNITS/ Pallet	WEIGHT/ Pallet
WALL	6 x 17¾ x 9	35.5	8.9	4	48	2379
VIRTUAL JOINT	6 x 17¾ x 9	35.5	-	-	-	-
CAP	3 x 17 / 12 x 10	-	-	-	64	2829

Downloadable professional resources available at **Belgard.com/Resources**

QUALITY FOR LIFE

Every step of our manufacturing process incorporates rigorous research, testing and quality assurance. We demand the highest quality from each of our facilities across North America. We believe in creating world class building products that stand the test of time. See our lifetime warranty at **Belgard.com/Warranty**

FEATURES & BENEFITS

- All system components are standard-split in-line
- Rear lip locators easily establish a uniform wall batter
- A matching cap and corner completes the system
- Build gravity walls up to 3 feet high*, including the buried course
- Taller walls can be built using geosynthetic reinforcement when designed by a qualified engineer
- Minimum outside radius, measured on the top course to the front of the units: 3 feet
- Minimum inside radius, measured on the base course to the front of the units: 6 feet
- The rear lip establishes a 11/8" setback for a 10.6 degree system batter

*Gravity wall heights are based on project specific conditions and may be lower than this value.

SHAPES & SIZES

WALL BLOCK



6 x 17¾ x 9

VIRTUAL JOIN



Right 6 x 173/4 x 9



Left 6 x 17¾ x 9

CAP



3 x 17 / 12 x 10




DIAMOND PRO® AIR STRAIGHT



RETAINING


With a rugged split-stone face and crisp edges, this lightweight large block delivers an organic feel for retaining walls and terraced landscapes.







GRAY FOSSIL BEIGE









	DIAMOND PRO° AIR STRAIGHT	SQFT/ PALLET	SQFT/ LAYER	LAYER/ PALLET	UNITS/ Pallet	WEIGHT/ Pallet
STRAIGHT FACE	8 x 18 x 11½	36	-	-	-	-
STRAIGHT	4 x 18 x 10	-	-	-	48	-
CORNER	8 x 18 x 9	-	-	-	20	2080

Downloadable professional resources available at **Belgard.com/Resources**

QUALITY FOR LIFE

Every step of our manufacturing process incorporates rigorous research, testing and quality assurance. We demand the highest quality from each of our facilities across North America. We believe in creating world class building products that stand the test of time. See our lifetime warranty at **Belgard.com/Warranty**

FEATURES & BENEFITS

- Traditional split-stone look in a lightweight large-format block
- Can be installed as a gravity wall or geogrid-reinforced wall
- Weighing only 54 lbs., this 1 square foot block maximizes installation and shipping efficiencies
- Front lug design produces a 9/16" per unit setback for a 4° system batter
- · Cores align for easy filling
- Top course is placed upside down in order to increase capping efficiency
- Ideally situated for retaining walls up to 12 feet tall
- Can be used to build gravity walls up to 3' 4" high*, including the buried course
- Minimum outside radius, measured on the top course to the front of the units: 4 feet
- Minimum inside radius, measured on the base course to the front of the units: 6 feet

*Gravity wall heights are based on project specific conditions and may be lower than this value.

SHAPES & SIZES

STRAIGHT FACE



8 x 18 x 11½

STRAIGHT CAP



4 x 18 x 10

CORNER UNIT



8 x 18 x 9




DIAMOND PRO BEVELED

BELGARD PAVES THE WAY

RETAINING

With tailored beveled edges, the split-face texture of this wall offers a classic look for large-scale projects through its rugged surface and a time-worn organic appearance.










FOSSIL BEIGE GRAY LUEDERS GRAY









	DIAMOND PRO° BEVELED	SQFT/ PALLET	SQFT/ LAYER	LAYER/ PALLET	UNITS/ PALLET	WEIGHT/ Pallet
ВССОК	8 x 18 x 12	36	9	4	36	2592
CAP	4 x 18 x 10	-	-	-	48	-
CORNER	8 x 18 x 9	-	-	-	20	2080

Downloadable professional resources available at **Belgard.com/Resources**

QUALITY FOR LIFE

Every step of our manufacturing process incorporates rigorous research, testing and quality assurance. We demand the highest quality from each of our facilities across North America. We believe in creating world class building products that stand the test of time. See our lifetime warranty at **Belgard.com/Warranty**

FEATURES & BENEFITS

- · Rear-lip locator
- · Large cores for ease in handling
- Matching corner and cap for a seamless appearance
- Gravity walls can be built up to 4 ft high*, including buried course with a 7.1° batter
- Walls in excess of 50 ft high have been built with Diamond Pro when combined with geosynthetic reinforcement
- Minimum outside radius, measured from the top course to the front of the units: 4 ft
- Minimum inside radius, measured on the base course to the front of the units: 6 ft

*Gravity wall heights are based on project specific conditions and may be lower than this value.

SHAPES & SIZES

BLOCK



8 x 18 x 12

CAP



4 x 18 x 10

CORNER



8 x 18 x 9



DIAMOND PRO SMOOTH



RETAINING

Modern and sleek, the refined look and smooth texture combine with the time-tested strength of the Diamond Pro System to offer elegantly durable retaining walls.





 $\mathsf{FOUNDRY}$









	DIAMOND PRO° SMOOTH	SQFT/ PALLET	SQFT/ LAYER	LAYER/ PALLET	UNITS/ PALLET	WEIGHT/ Pallet
ВГОСК	8 x 18 x 12	36	9	4	36	2664
CAP	4 x 18 / 12 x 13	-	-	-	54	-
CORNER	8 x 17 x 8	-	-	-	20	2080

Downloadable professional resources available at **Belgard.com/Resources**

QUALITY FOR LIFE

Every step of our manufacturing process incorporates rigorous research, testing and quality assurance. We demand the highest quality from each of our facilities across North America. We believe in creating world class building products that stand the test of time. See our lifetime warranty at **Belgard.com/Warranty**

FEATURES & BENEFITS

- · Rear-lip locator
- · Large cores for ease in handling
- Matching corner and cap for a seamless appearance
- Gravity walls can be built up to 4 ft high*, including buried course with a 7.1° batter
- Walls in excess of 50 ft high have been built with Diamond Pro when combined with geosynthetic reinforcement
- Minimum outside radius, measured from the top course to the front of the units: 4 ft
- Minimum inside radius, measured on the base course to the front of the units: 6 ft

*Gravity wall heights are based on project specific conditions and may be lower than this value.

SHAPES & SIZES

BLOCK



8 x 18 x 12

CVI



4 x 18 / 12 x 13

CORNER



8 x 17 x 8

View the product page on **Belgard.com** for more information




WACO

DIAMOND PRO® QUARRIED



RETAINING

Aesthetically pleasing, the look of natural unearthed stone is defined with a rugged face texture that adds depth and character to retaining walls.







DANVILLE BEIGE

LUEDERS GRAY









	DIAMOND PRO° QUARRIED	SQFT/ PALLET	SQFT/ LAYER	LAYER/ PALLET	UNITS/ Pallet	WEIGHT/ Pallet
ВГОСК	8 x 18 x 12	36	-	4	36	2412
CAP	4 x 18 / 12 x 13	-	-	-	54	-
CORNER	8 x 17 x 8	-	-	-	20	2080

Downloadable professional resources available at **Belgard.com/Resources**

QUALITY FOR LIFE

Every step of our manufacturing process incorporates rigorous research, testing and quality assurance. We demand the highest quality from each of our facilities across North America. We believe in creating world class building products that stand the test of time. See our lifetime warranty at **Belgard.com/Warranty**

FEATURES & BENEFITS

- · Rear-lip locator
- · Large cores for ease in handling
- Matching corner and cap for a seamless appearance
- Gravity walls can be built up to 4 ft high*, including buried course with a 7.1° batter
- Walls in excess of 50 ft high have been built with Diamond Pro when combined with geosynthetic reinforcement
- Minimum outside radius, measured from the top course to the front of the units: 4 ft
- Minimum inside radius, measured on the base course to the front of the units: 6 ft

*Gravity wall heights are based on project specific conditions and may be lower than this value.

SHAPES & SIZES

BLOCK



8 x 18 x 12

CAP



4 x 18 / 12 x 13

CORNER

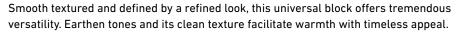


8 x 17 x 8




EASTON STONE™

GARDEN | FREESTANDING











DANVILLE BEIGE

LUEDERS GRAY















	EASTON STONE™	SQFT/ PALLET	SQFT/ LAYER	LAYER/ PALLET	UNITS/ PALLET	WEIGHT/ PALLET
	4 x 8 x 8	9.1	1.33		42	
3-PIECE	4 x 12 x 8	14	2.00	7	42	3360
	4 x 16 x 8	18.69	2.67		42	
UNIVERSAL	4 x 12 x 8	-	-	7	120	3360

Downloadable professional resources available at **Belgard.com/Resources**

QUALITY FOR LIFE

Every step of our manufacturing process incorporates rigorous research, testing and quality assurance. We demand the highest quality from each of our facilities across North America. We believe in creating world class building products that stand the test of time. See our lifetime warranty at **Belgard.com/Warranty**

FEATURES & BENEFITS

- Contemporary smooth texture with gently distressed edges
- Universal block can be used for both walls and caps
- Plantable wall designs & columns can be easily created
- Build freeform walls with minimal cuts
- Can be used to build gravity walls up to 2 feet high*, including the buried course

*Gravity wall heights are based on project specific conditions and may be lower than this value.

SHAPES & SIZES

3-PIECE



4 x 8 x 8



4 x 12 x 8



4 x 16 x 8

UNIVERSAI



4 x 12 x 8




MELVILLE" WALL

GARDEN | FREESTANDING



Distinctive smooth faces, subtle edges and clean design make this wall stand out for the modern aesthetics it provides. System is comprised of a double-sided wall unit, along with a matching cap.



ANTHRACITE

SCANDINA GRAY















	MELVILLE™ WALL	SQFT/ PALLET	SQFT/ LAYER	LAYER/ PALLET	UNITS/ Pallet	WEIGHT/ Pallet
WALL	4 x 20 x 10	26.67	4.45	6	48	2948
WEDGE	4 x 9½ x 10	19	-	-	72	1921
CAP	2 x 20 x 13	-	-	10	60	2462

Downloadable professional resources available at **Belgard.com/Resources**

QUALITY FOR LIFE

Every step of our manufacturing process incorporates rigorous research, testing and quality assurance. We demand the highest quality from each of our facilities across North America. We believe in creating world class building products that stand the test of time. See our lifetime warranty at **Belgard.com/Warranty**

FEATURES & BENEFITS

- Matching cap provides a seamless aesthetic
- Integrate cap into wall design to create depth and custom appearance (as pictured)
- Multiple installation patterns.
- Pairs well with other Melville smooth-faced product lines
- On-trend color offering complements any project
- Simplistic design allows for easy installation of walls and other outdoor features
- 2 foot maximum height is perfect for garden and planter walls

SHAPES & SIZES

WALL UNIT



4 x 20 x 10

WEDGE



4 x 9½ x 10

CAP



2 x 20 x 13



WESTON STONE

GARDEN | FREESTANDING



Offering the look of tumbled cut stone, this wall block is double-sided for the design flexibility to create a wide variety of garden walls and outdoor living features.





DANVILLE BEIGE

Swatch represents product color only



LUEDERS GRAY















	WESTON STONE™	SQFT/ PALLET	SQFT/ LAYER	LAYER/ PALLET	UNITS/ PALLET	WEIGHT/ PALLET
	4 x 8 x 8	9.1	1.33		42	
3-PIECE	4 x 12 x 8	14	2.00	7	42	3195
	4 x 16 x 8	18.69	2.67		42	
UNIVERSAL	4 x 12 x 8	-	-	7	120	3634

Downloadable professional resources available at **Belgard.com/Resources**

QUALITY FOR LIFE

Every step of our manufacturing process incorporates rigorous research, testing and quality assurance. We demand the highest quality from each of our facilities across North America. We believe in creating world class building products that stand the test of time. See our lifetime warranty at **Belgard.com/Warranty**

FEATURES & BENEFITS

- Weathered stone appearance
- Plantable wall designs & columns can be easily created
- Create a wide variety of custom outdoor living features including kitchens, built-in seating and fire features
- · Build curved or straight walls
- Build freeform walls with minimal cuts
- Can be used to build gravity walls up to 2 feet high, including the buried course
- Minimum outside radius, measured on the top course to the front of the units: 5 feet
- Minimum inside radius, measured on the base course to the front of the units: 3 feet

*Gravity wall heights are based on project specific conditions and may be lower than this value.

SHAPES & SIZES

3-PIECE



4 x 8 x 8



4 x 12 x 8



4 x 16 x 8

IINIVFRSAL



4 x 12 x 8



HERITAGE COLLECTION

MARINA COPING I 60MM



The smooth surface texture and refined, rounded edges make this bullnose coping a classic finishing touch to enhance pools and a variety of outdoor features.









CHARCOAL FOUNDRY SUEDE



QUALITY FOR LIFE

Every step of our manufacturing process incorporates rigorous research, testing and quality assurance. We demand the highest quality from each of our facilities across North America. We believe in creating world class building products that stand the test of time. See our lifetime warranty at **Belgard.com/Warranty**

FEATURES & BENEFITS

- · Smooth face with classic appeal
- Rounded edges protect feet and hands when getting out of a pool or going up and down steps
- Helps pool or spa hold its shape by keeping walls straight and rigid, and protects surrounding area from water damage
- · Can be used to provide a finishing touch to steps, planters, walkways, and terraced patios

SHAPES & SIZES

60MM



515/16 x 1113/16 x 23/8

PALLET INFORMATION

MAR	INA™ COPING	LNFT/ PALLET	LNFT/ LAYER	LAYER/ PALLET	UNITS/ PALLET	WEIGHT/ Pallet
MM09	5 ¹⁵ /16 x 11 ¹³ /16 x 2 ³ /8	-	-	5	210	2751

Downloadable professional resources available at Belgard.com/Resources




TRAVERTINO

COPING | 30MM



The natural travertine appearance of this coping with a subtly pitted surface, blended colors and a flat edge provides a luxurious finish for pool surrounds, steps and borders.







IVORY

SILVERADO



Every step of our manufacturing process incorporates rigorous research, testing and quality assurance. We demand the highest quality from each of our facilities across North America. We believe in creating world class building products that stand the test of time. See our lifetime warranty at **Belgard.com/Warranty**

FEATURES & BENEFITS

- · Ideal for pool coping and step treads
- Unique variegated color blends
- Upscale look and texture that mimics natural travertine
- Slip-resistant
- · Interlocking design
- · Multi-piece system
- Multiple laying options

SHAPES & SIZES

30MM



6 x 12 x 2³/₈

PALLET INFORMATION

TRAVERTINO COPING		LNFT/	LNFT/	LAYER/	UNITS/	WEIGHT/
		PALLET	LAYER	PALLET	PALLET	Pallet
30MM	6 x 12 x 2³/ ₈	-	-	-	384	2470

Downloadable professional resources available at **Belgard.com/Resources**




METROPOLITAN COLLECTION

LAGUNA COPING | 60MM




The smooth finish of a full bullnose design and a surface with the look of polished limestone make this coping a modern-day choice. Large pieces allow for a minimal number of joints.





PEARL



Every step of our manufacturing process incorporates rigorous research, testing and quality assurance. We demand the highest quality from each of our facilities across North America. We believe in creating world class building products that stand the test of time. See our lifetime warranty at **Belgard.com/Warranty**

FEATURES & BENEFITS

- · Elegant limestone aesthetic
- · Rounded, smooth, polished finish
- Full bullnose
- · Contemporary large-scale coping

SHAPES & SIZES

60MM



14³/₁₆ x 23⁵/₈ x 2³/₈

PALLET INFORMATION

LAGUNA° COPING		LNFT/	LNFT/	LAYER/	UNITS/	WEIGHT/
		PALLET	LAYER	PALLET	PALLET	Pallet
WW09	14³/16 x 235/6 x 2³/6	-	-	10	40	2200

Downloadable professional resources available at **Belgard.com/Resources**





LANDINGS

STEP UNIT



The chiseled look of quarried limestone on the step tread and rise adds style to landscape level changes, while the smooth face of the remaining sides offers design flexibility.







MIDNIGHT

MOONLIGHT



Every step of our manufacturing process incorporates rigorous research, testing and quality assurance. We demand the highest quality from each of our facilities across North America. We believe in creating world class building products that stand the test of time. See our lifetime warranty at **Belgard.com/Warranty**

FEATURES & BENEFITS

- Double-sided texture and two unique faces on the rise allow steps to be rotated for optimal aesthetics
- Smooth sides allow steps to be placed side by side for longer treads
- Granite-like texture on tread surface
- Even bottom and consistent size offer installation ease
- Palletized for easy removal by skid-steer loader
- Dry-cast production provides consistent color throughout unit
- Riser faces are uniquely designed to nest together, creating an optional landing with a narrow joint

SHAPES & SIZES

STEP UNIT



6 x 48 x 18

PALLET INFORMATION

LANDINGS™ STEPS		LNFT/	LNFT/	LAYER/	UNITS/	WEIGHT/
		PALLET	LAYER	PALLET	PALLET	Pallet
STEP	6 x 48 x 18	24	4	3	6	2761

Downloadable professional resources available at **Belgard.com/Resources**




ARTFORMS

MODULAR PANEL SYSTEM



Innovative large-format modular panels offer contemporary lines and the versatility to create unlimited architectural features for outdoor living spaces.







MIDNIGHT

SCANDINA GRAY





PALLET INFORMATION

	ARTFORMS™	SQFT/ PALLET	SQFT/ LAYER	LAYER/ PALLET	UNITS/ Pallet	WEIGHT/ Pallet
OPEN	18 x 36 x 3	01	0	0	9	27/5
CLOSE	18 x 36 x 3	81	9	9	9	2745
OPEN	6 x 36 x 3	31.5	10.5	3	3	- 1095
CLOSE	6 x 36 x 3				18	

Downloadable professional resources available at **Belgard.com/Resources**

QUALITY FOR LIFE

Every step of our manufacturing process incorporates rigorous research, testing and quality assurance. We demand the highest quality from each of our facilities across North America. We believe in creating world class building products that stand the test of time. See our lifetime warranty at **Belgard.com/Warranty**

FEATURES & BENEFITS

- · Large format high-strength concrete panels
- · Clean lines for a contemporary aesthetic
- Mechanically fastened with stainless steel
 hardware
- · Ideal for outdoor living projects of all sizes
- Suitable for rooftop applications
- · Efficient installation with minimal waste
- · Minimal disruption for property owner
- · Easily added to existing projects
- Endless design possibilities for outdoor living features including seat walls, fire and water features, planters, and outdoor kitchens

SHAPES & SIZES

18 X 36



18 x 36 x 3

Pallets contain both open and close ended units

6 X 36



6 x 36 x 3

Pallets contain both open and close ended units

INSTALLATION HARDWARE*



Anchor Slide & Nut 50 units per box



Joining Plate 10 units per box



Outer Corner



10 units per box
Inner Corner
10 units per box



Stretcher 10 units per box

*Installation hardware is sold separately




BORDEAUX SERIES

GRILL ISLAND & FIRE FEATURES



Timeless stackstone design with accents that emulate polished limestone, the components of this series transform outdoor living spaces with a coordinated, cohesive look.









PEWTER / MIDNIGHT

SIENNA / BUFF

SIENNA / MIDNIGHT





Downloadable professional resources available at **Belgard.com/Resources**

QUALITY FOR LIFE

Every step of our manufacturing process incorporates rigorous research, testing and quality assurance. We demand the highest quality from each of our facilities across North America. We believe in creating world class building products that stand the test of time. See our lifetime warranty at **Belgard.com/Warranty**

FEATURES & BENEFITS

- Features a timeless stacked stone design with smooth cast stone accents
- Pre-assembled modular features are each packaged as one unit that can be installed in hours versus days
- Units include fork slot configurations for easy transport and installation
- Fireplaces can be retro-fitted for gas burning log sets and burners
- Grill islands include stainless steel grill and door set – specify propane or natural gas when ordering

PLEASE NOTE: Be sure to check with your local municipality for any codes that may affect your installation.

SHAPES & SIZES

FIREPLACE



2'7"D x 4'3"W x 7'8"H Pallet Weight: 4,170

GRILL ISLAND



2'6"D x 5'11"W x 3'5"H Grill & Doors included Pallet Weight: 3,260

WOOD BOXES



2'1½"D x 3'3"W x 3'1"H Each Sold as a pair Pallet Weight: 3,070

LINEAR FIRE TABLE



2'11"D x 6'2"W x 2'5"H Pallet Weight: 2,500

LINEAR FIREPLACE



 $3'61\!/\!\!2"D\times7'8"W\times4'51\!/\!\!4"H$ Pallet Weight: 4,000

View the product page on **Belgard.com** for more information



MELVILLE[™] SERIES

GRILL ISLAND & FIRE FEATURES



Stunning linear design features a smooth face and subtle edges to deliver a sleek, contemporary style. Components work together to provide a cohesive finished look.





SCANDINA GRAY / MIDNIGHT





Downloadable professional resources available at **Belgard.com/Resources**

QUALITY FOR LIFE

Every step of our manufacturing process incorporates rigorous research, testing and quality assurance. We demand the highest quality from each of our facilities across North America. We believe in creating world class building products that stand the test of time. See our lifetime warranty at **Belgard.com/Warranty**

FEATURES & BENEFITS

- Contemporary smooth linear design that coordinates with Melville™ Wall
- Pre-assembled modular features are each packaged as one unit that can be installed in hours versus days
- Units include fork slot configurations for easy transport and installation
- Fireplaces can be retro-fitted for gas burning log sets and burners
- Grill islands include stainless steel grill and door set — specify propane or natural gas when ordering

PLEASE NOTE: Be sure to check with your local municipality for any codes that may affect your installation.

SHAPES & SIZES

FIREPLACE



2'7"D x 4'3"W x 7'8"H Pallet Weight: 4,170

GRILL ISLAND



2'6"D x 5'11"W x 3'5"H Grill & Doors included Pallet Weight: 3,260

WOOD BOXES





2'11/4"D x 3'3"W x 3'1"H Each Sold as a pair Pallet Weight: 3,070

LINEAR FIRE TABLE



2'11"D x 6'2"W x 2'5"H Pallet Weight: 2,500

LINEAR FIREPLACE



3'6½"D x 7'8"W x 4'5¼"H Pallet Weight: 4,000

View the product page on **Belgard.com** for more information



METROPOLITAN COLLECTION

$\mathsf{MELVILLE}^{\scriptscriptstyle\mathsf{TM}}$

FIRE PIT



The linear design and subtle edges of wall wedge blocks take this fire pit center stage. Compatible with the Elements round gas fire pit insert, it pairs with Melville Wall products.







ANTHRACITE

SCANDINA GRAY



Every step of our manufacturing process incorporates rigorous research, testing and quality assurance. We demand the highest quality from each of our facilities across North America. We believe in creating world class building products that stand the test of time. See our lifetime warranty at **Belgard.com/Warranty**

FEATURES & BENEFITS

- Special wedge-shaped blocks of Melville Wall
- Smooth linear face for contemporary appeal
- Coordinates with Melville pavers and the Melville Series of kitchen and fire features
- Pallet includes all blocks needed to complete circular fire pit

SHAPES & SIZES

WEDGE



4 x 9½ x 10

FIRE INSERT



Item #70580597 Elements 34" Smoke-less Wood Fire Pit Insert

GAS INSERT



Item #70585063 Elements 34" Round Gas Fire Pit Burner Kit

ROUND FIRE PIT

54%" outside diameter 34%" inside diameter Stacks 4 rows high Anchor Cap sold separately. Elements inserts sold separately. Pallet Weight: 1921

Downloadable professional resources available at **Belgard.com/Resources**

View the product page on **Belgard.com** for more information



WESTON STONE

FIRE PIT KIT



With the look of tumbled cut stone, this fire pit makes a beautiful addition to any outdoor living space and is the ideal complement to projects with Weston Stone walls.







DANVILLE BEIGE

LUEDERS GRAY



Every step of our manufacturing process incorporates rigorous research, testing and quality assurance. We demand the highest quality from each of our facilities across North America. We believe in creating world class building products that stand the test of time. See our lifetime warranty at **Belgard.com/Warranty**

FEATURES & BENEFITS

- · Rustic look of weathered cut stone
- Cleaner, more sculpted look than stone
- Quick and easy to assemble with everything you need on a single pallet
- A beautiful complement to projects with Weston Stone™ walls

SHAPES & SIZES

FIRE PIT UNIT



4 x 7½ x 8

ROUND FIRE PIT

48" outside diameter 30" inside diameter Stacks 3 rows high *Fire ring is included.*

Downloadable professional resources available at **Belgard.com/Resources**

View the product page on **Belgard.com** for more information





QUALITY TO THE CORE

With Belgard, you get the nation's leading pavers and landscape walls backed by the foremost experts in the industry.

BELGARD.COM

© Copyright 2025 Oldcastle APG, Inc. All Rights Reserved. BEL25-D-416300

PICTURED ON THE COVER: WESTON STONE™ FIRE PLT & DIMENSIONS™ 12